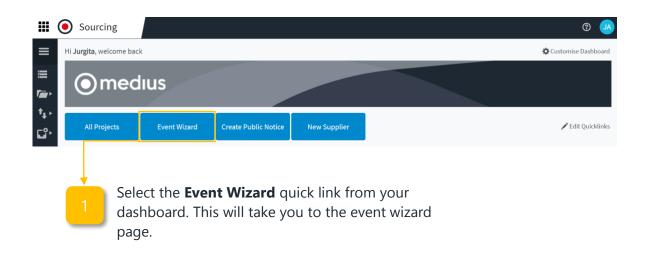


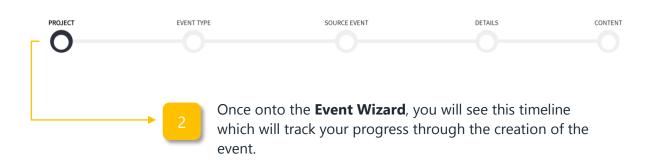
# **How to Use the Event Wizard**

The event wizard provides simple step by step guidance for creating an event, walking you through the following 5 stages:

- Selecting the project the event is under **>>**
- The type of event you wish to run **>>**
- Whether the event can be copied from a previous one or not **>>**
- The details for the event such as the title and close date **>>**
- The content for the event such as the questions and suppliers **>>**

To make use of the Event Wizard, follow the steps below:

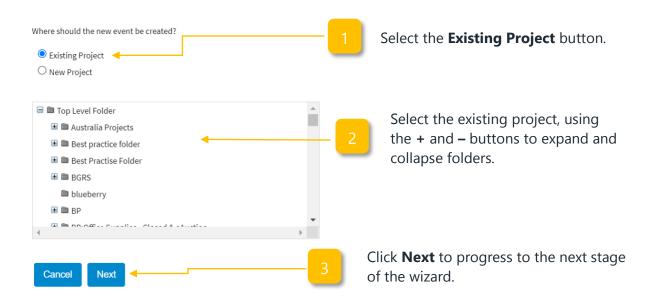




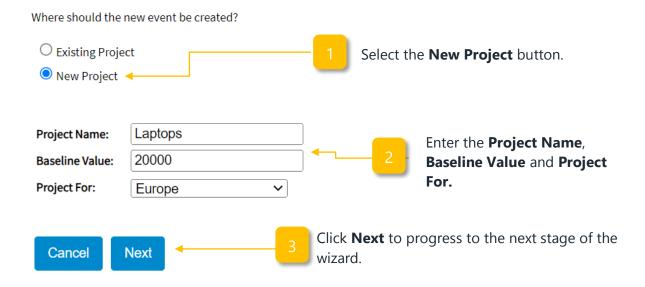


### **How to Use the Project Stage**

The **Project Stage** is where you choose either the existing project the event falls under or whether to create a new project for the event. To choose an existing project, follow the instructions below:



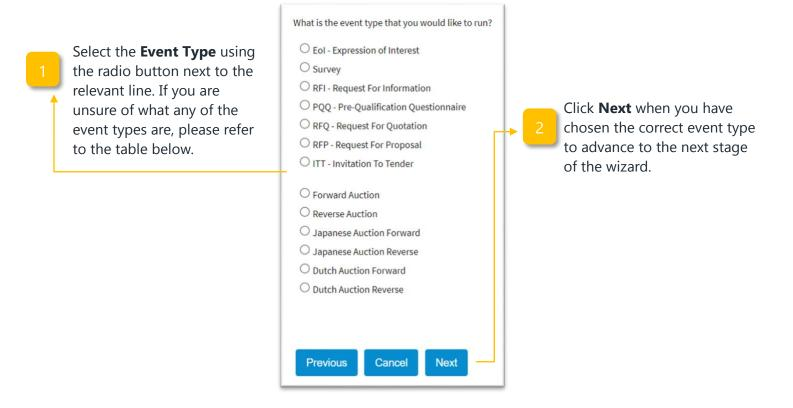
To **create a new project** for the event, use the following instructions:





### **How to Use the Event Type Stage**

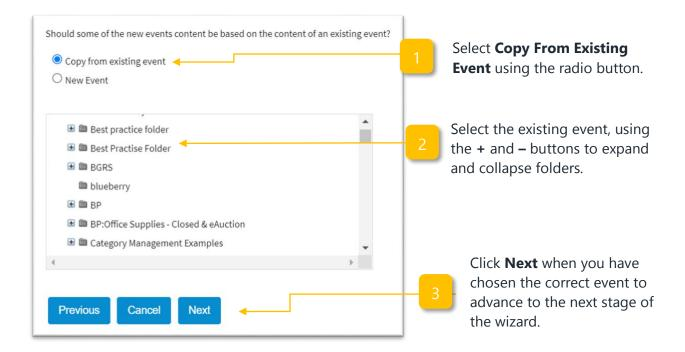
The **Event Type Stage** of the event wizard is where you choose which type of event you wish to create. To choose the appropriate/desired event type, follow the instructions below:




### **How to Use the Source Event Stage**

The **Source Event Stage** allows you to decide whether to copy any details or content from a previous event or whether to create this event entirely from scratch. To do this, use the following steps:





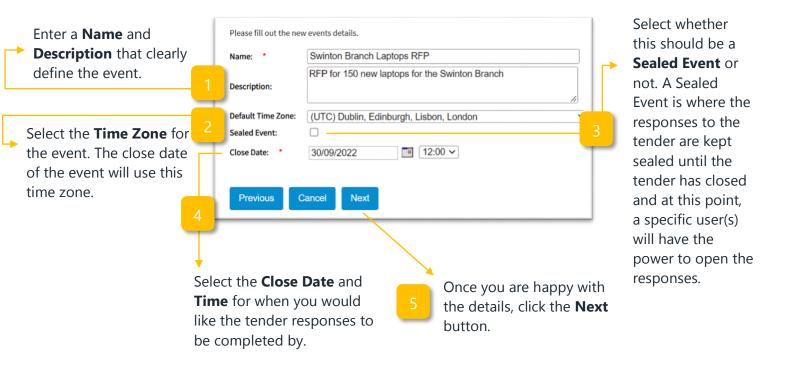
To create the event from scratch, follow the instructions below:



## **How to Use the Details Stage**

The **Details Stage** of the event wizard is where the key top-level information is captured. To complete the Details stage, follow the instructions below:

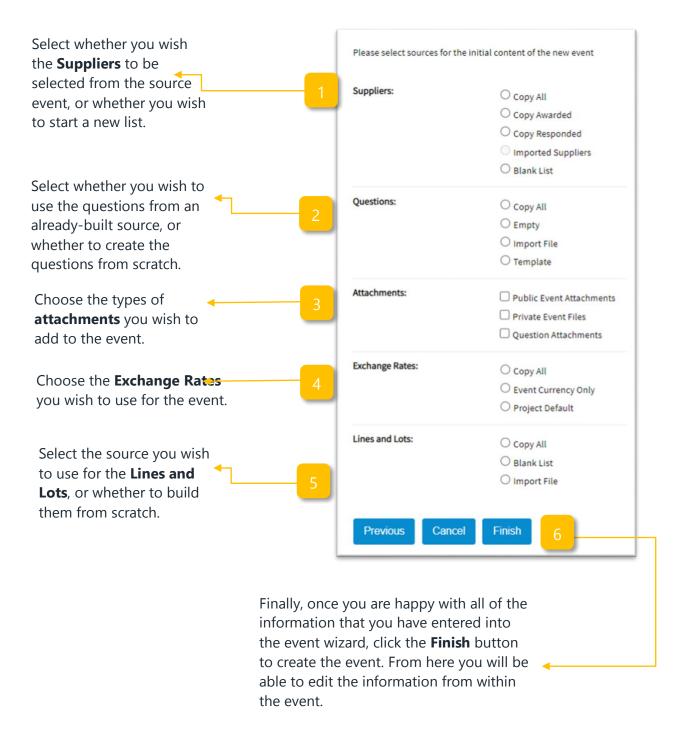




#### How to Select the Content for the Event

The final stage in the event wizard is the Content Stage. The content is the Suppliers, Questions, Attachments, Exchange Rates and Lines and Lots that make up the event. To use the Content stage, follow the instructions below:





Note: Certain options will be unavailable if you have selected to create an entirely new event at the **Source Event** stage as there will be no content to copy over from a selected Source Event.

